Transportation Improvement Program ANNUAL REPORT FEDERAL FISCAL YEAR 2023/2024







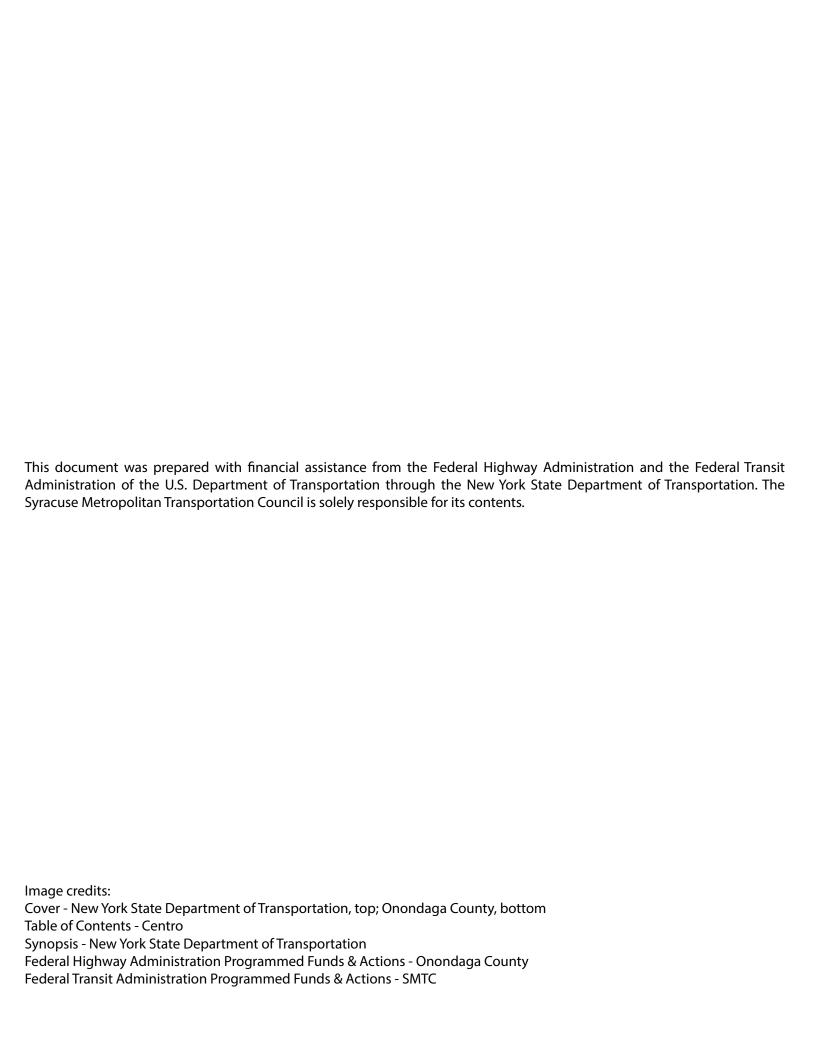


Table of Contents

FHWA

- 1. Programmed Dollars by Sponsor
- 2. Programmed Percentages by Sponsor
- 3. Project Type and Funds Programmed
- 4. Programmed Dollars by Fund Source
- 5. Outside MPA Funds
- 6. Major Projects
- 7. Obligation by Sponsor
- 8. Project Adjustments
- 9. Projects by Project Adjustment Category
- 10. Obligation, Amendment and Administrative Modification Timelines
- 11. National Highway System Projects
- 12. Bridge & Paving Projects
- 13. Environmental Justice Areas

FTA

- 14. Projects and Programmed Funds Dollars by Sponsor
- 15. Project Adjustments



Synopsis

The SMTC staff prepares the Federal Fiscal Year annual report to capture fiscal and capital program management relevant "end-of-year" items. This multi-page graphical financial summary covers a variety of topics and is supportive of the transparent, performance-based planning and programming process used in the maintenance of the Transportation Improvement Program (TIP). Although projects on the TIP are funded with federal, state and local funds that when combined provide a "Total" cost, the information in the following pages is mostly based on federal transportation dollars from the Federal Highway Administration (FHWA) or the Federal Transit Administration (FTA) programs, with one exception. "Major Projects" are identified according to a project's "Total" cost of the construction and inspection phase. This is the sixth summary.

At the close of Federal Fiscal Year 2023/2024 (October 1, 2023 – September 30, 2024), the TIP programmed \$502.221M federal FHWA funds to five sponsors. Of the five sponsors, 96% of the funds were programmed to the New York State Department of Transportation. Both the large federal programmed value and the State's percentage relate to the programming of four Interstate 81 Viaduct Project capital projects: PIN 350193 (Bridge, New & Replace, I-690 over Crouse & Lodi), PIN 350194 (Business Loop 81, Southern Section, Phase 1), 350196 (Business Loop 81, Northern Section, Phase 2), and PIN 350197 (Business Loop 81, Southern Section, Phase 2). The next two annual reports will show similar percentages for NYSDOT as federal funds are programmed in additional years for Interstate 81 Viaduct Project contracts.

Overall, 100% of FHWA programmed funds were obligated in the Federal Fiscal Year. Regarding FTA federal funds, \$27.291M was programmed at the end of the year with 100% of FTA funds obligated.

Additional information on the TIP process and projects, including an annual obligation report that details information by project in the 2023/2024 Federal Fiscal Year, and an interactive TIP map are available on the SMTC website at:

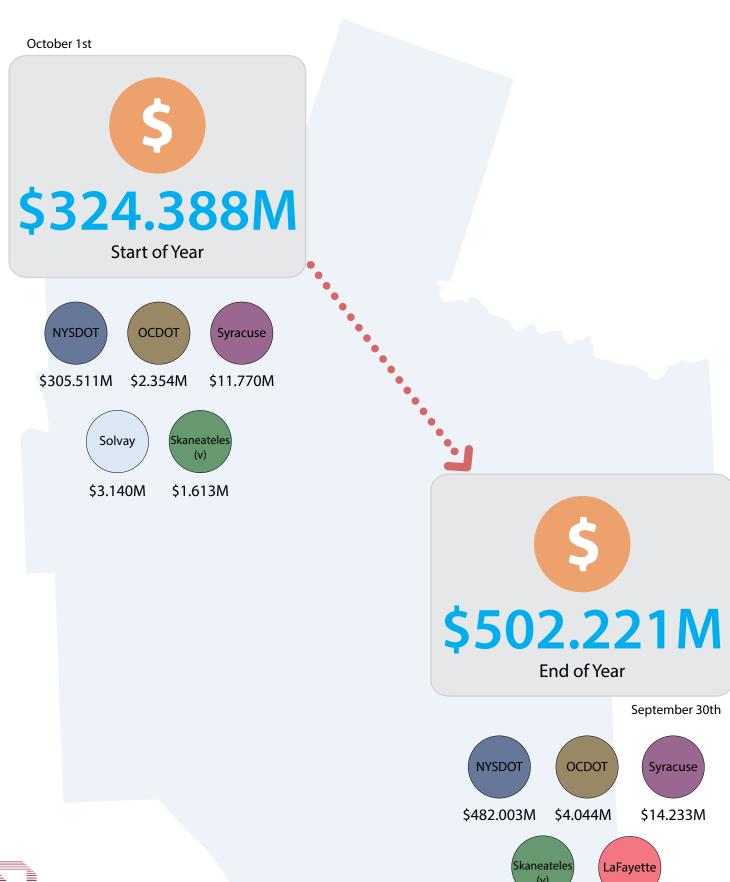
https://smtcmpo.org/about-us/planning-process/tip.



Federal Highway Administration Programmed Funds & Actions



Programmed Dollars by Sponsor



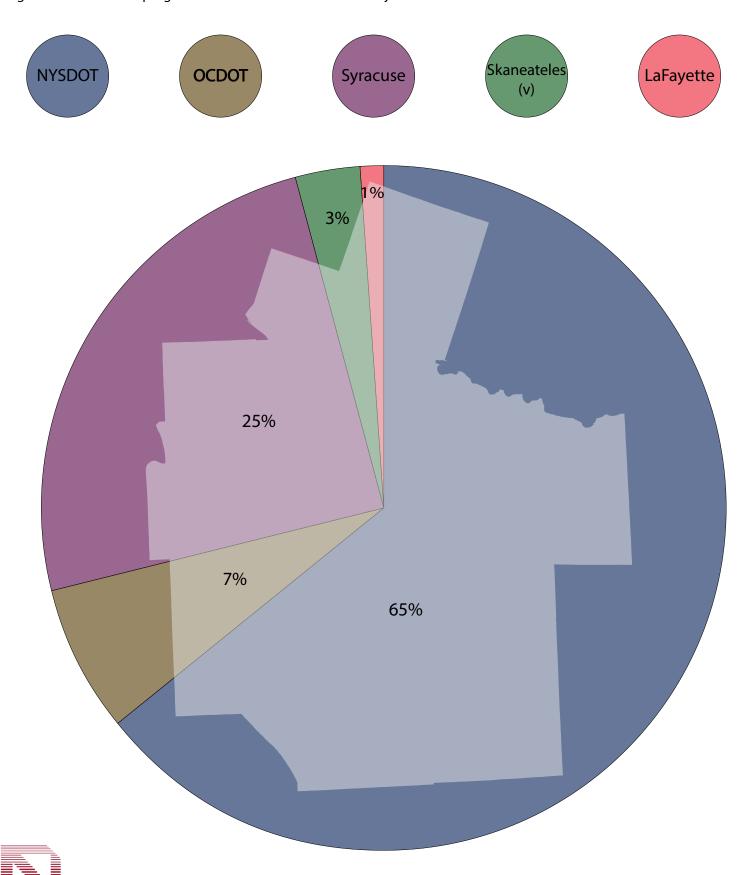
\$1.613M

\$0.328M



Programmed Percentages by Sponsor

- Figure excludes funds programmed to various I-81 Viaduct Projects



FHW/

Project Type and Funds Programmed

- Summary based on federal funds programmed to any project phase. Values do not represent just construction activity.



2

Bike/Ped

\$1.145M



14

Bridge

\$451.981M



9

Pavement

\$34.488M



4 Safety

\$8.135M



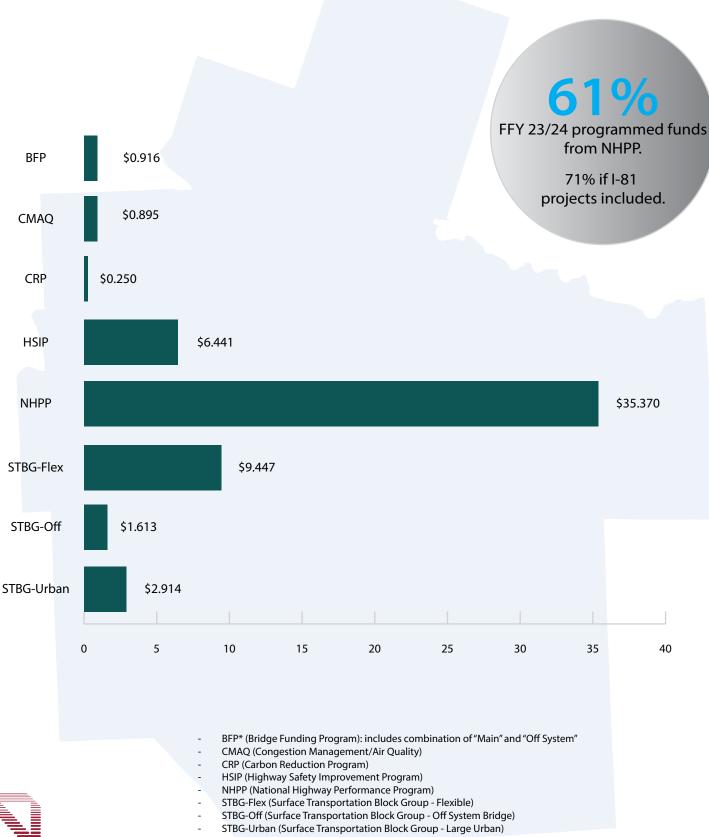
5 Special

\$6.472M



Programmed Dollars by Fund Source

- Figure excludes funds programmed to various I-81 Viaduct Projects (NHPP [\$321.969M], BFP [\$99.925M], STBG-Flex [\$22.481M]).





Outside MPA Funds

- Funds (core and non-core) programmed to projects from outside the Metropolitan Planning Area (MPA) such as via statewide solicitations, Congressional appropriations, or non-MPA planning targets.



- HSIP (Highway Safety Improvement Program)
- NHPP (National Highway Performance Program)
- STBG-Flex (Surface Transportation Block Group Flexible)



- BFP (Bridge Funding Program)
- CMAQ (Congestion Management/Air Quality)
- CRP (Carbon Reduction Program)

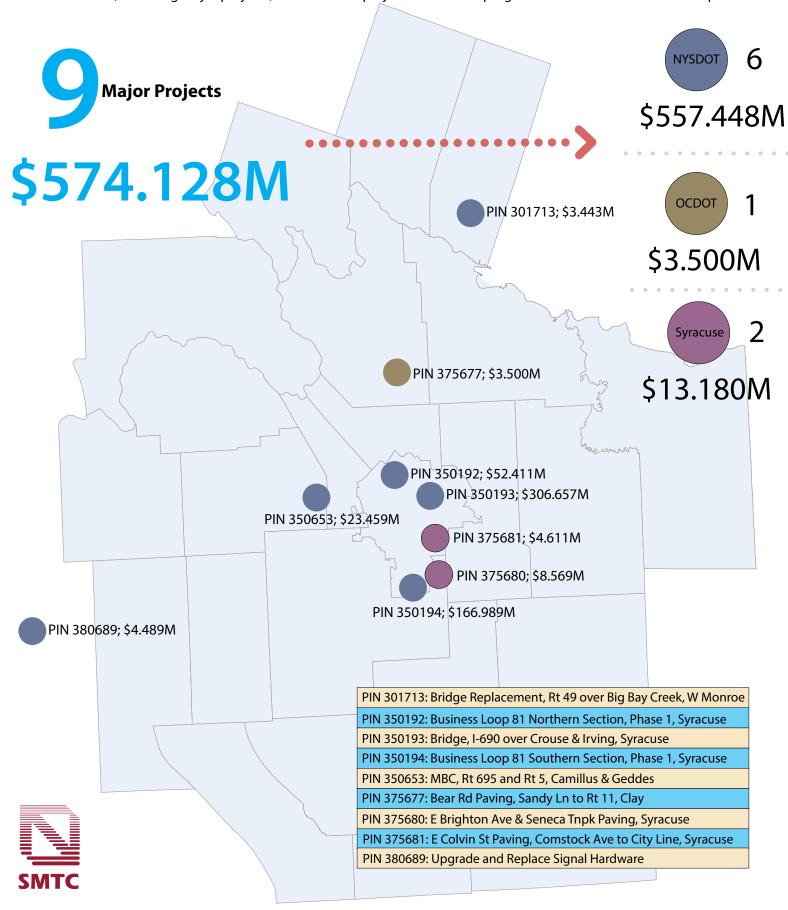




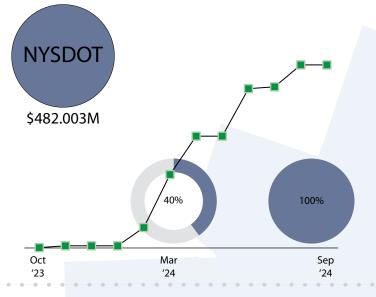


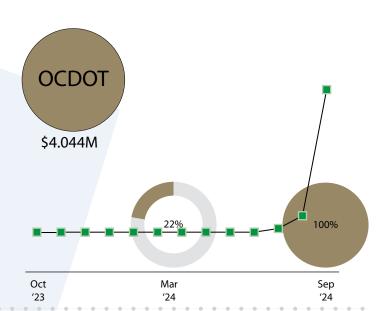
Major Projects

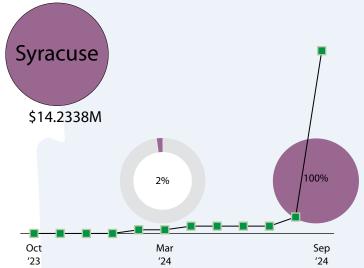
- SMTC considers a major project as any project with a "**Total**" construction and inspection cost of \$3,000,000 or more. The number of major projects may be less than the actual number of construction projects programmed in a given year. In FFY 23/24, including major projects, there were 15 projects with funds programmed to construction and inspection.

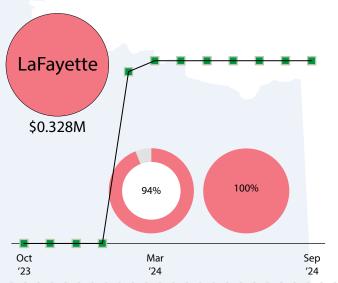


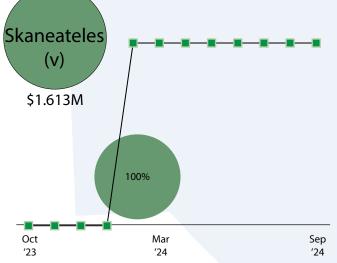
Obligation by Sponsor














Project Adjustments

- Adjustments that occurred over the course of the Federal Fiscal Year regardless of year impacted.













Amendments

52 Executive10 Policy



Administrative Modifications



- Committee approval not required (i.e., minor cost increase or decrease).



- Committee approval required (i.e., addition or deletion of project, phase delay or significant cost increase).

Projects by Project Adjustment Category



7

New Projects Added

PINs 304369, 328722, 375719, 375721, 375727, 375743, 380797

13

Phase Delays

PINs 304364, 307629, 310425,328723, 350184, 350186, 350199, 375576, 375673, 375686, 375691, 375743, 395072

30

Requested More Funds through Amendment

PINs 307625 (x2), 307626, 307629, 328724 (x3), 350186, 350188, 350189 (x3), 350199 (x2), 350200, 350653 (x2), 360370, 375624 (x2), 375672, 375677, 375680, 380553 (x4), 380668 (x2), 380689

ed Mo

Requested More Funds through Admin Mod

PINs 380689, 380774

1

Added Project through Admin Mod

PIN 382003

3

Requested to Delete phase through Admin Mod

PINs 328722, 375678, 380553

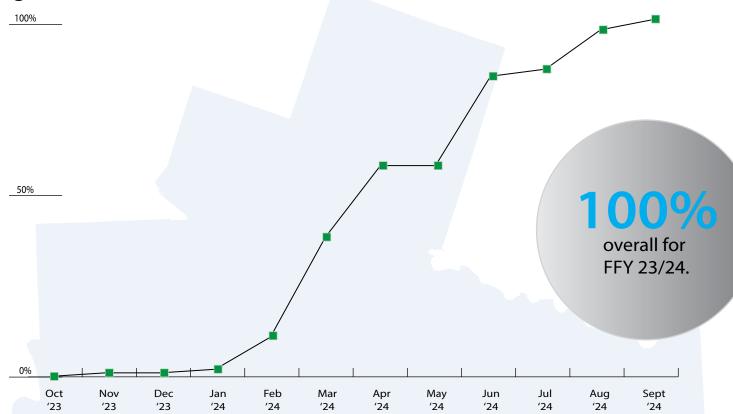


- 12 amendments (6 I-81 Viaduct related) not reflected in above boxes were brought forward to show project adjustments.

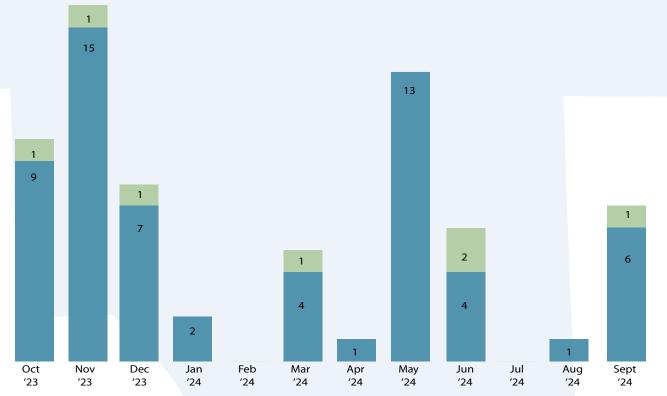
- 1 admin mod not reflected in above boxes were completed to show project adjustments.

Obligation, Amendment & Admin Mod Timelines





Amendment & Administrative Modification







National Highway System Projects

- Federal surface transportation authorizations emphasize a performance-based planning & programming process. Several national performance measures are established that relate to conditions, and reliability of, the National Highway System (NHS). The graphic is reflective of funds programmed in FFY 23/24 to NHS facilities for any project phase, and not limited strictly to construction.

Interstate

9

Projects

\$446.263M

Non-Interstate NHS

11

Projects

\$38.578M

-Number and dollar value includes projects that may be partially on the interstate system and non-NHS.

20 projects on NHS facilities


\$484.841M programmed on NHS facilities

FFY 23/24 funds programmed for NHS facilities



Bridge & Paving Projects

- Number of bridge (rehabilitation, replacement) and paving projects with construction and inspection funds programmed in FFY 23/24.



f rehabilitation or replacement projects

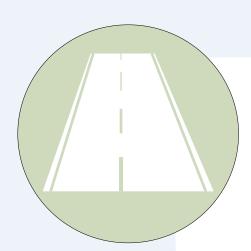
\$403.242M

12 bridges

5 paving projects

\$32.891M

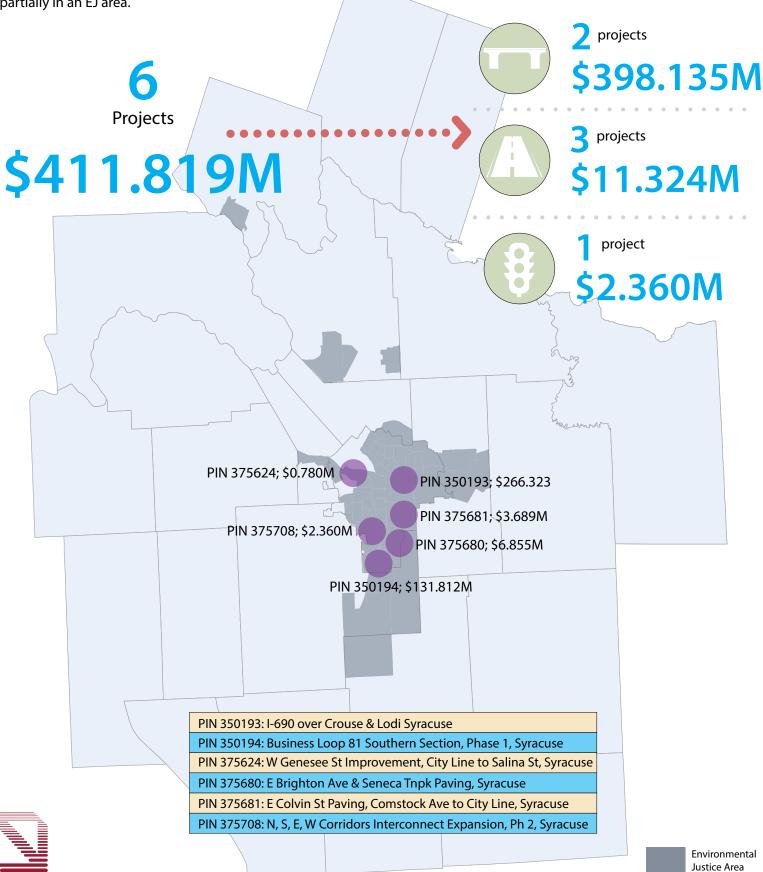
8.37 centerline miles





Environmental Justice Areas

- Construction and inspection funds programmed in Environmental Justice (EJ) areas in FFY 23/24. Areas identified based on analysis of minority and low-income population variables. Funding is attributed to projects that are located entirely or partially in an EJ area.

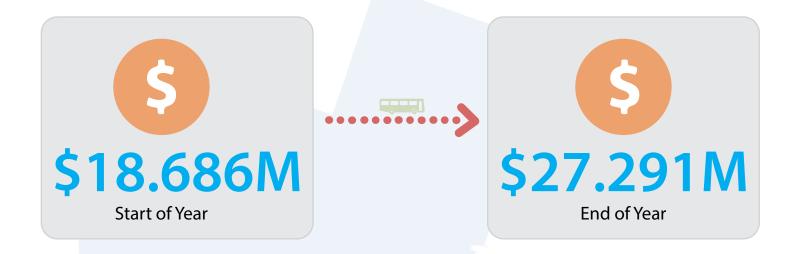


Federal Transit Administration Programmed Funds & Actions



FTA

FTA Projects and Programmed Funds









FTA Project Adjustments

- Adjustments that occurred over the course of the Federal Fiscal Year regardless of impacted year.



4 Executive

2 Policy



New Projects Added PINs 382000, 382981, 382998, 382999 **Phase Delay** PIN 382947 **Requested More Funds** through Amendment PINs 382946, 382959

Cost Change through Admin Mod
PINs 382946, 382947, 382955, 382959

New Project Added through Admin Mod
PIN 382984



- 1 amendment not reflected in above boxes was v forward to show project adjustments.